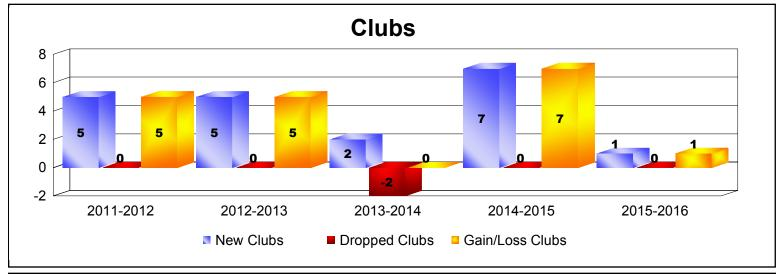
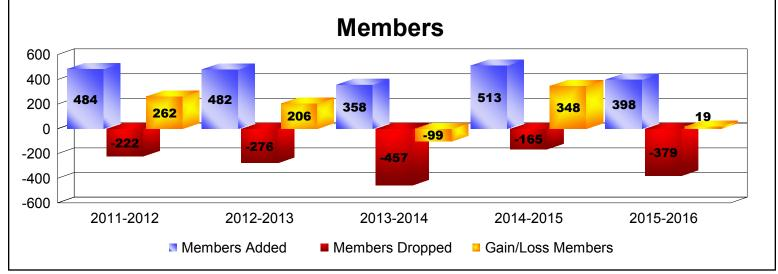
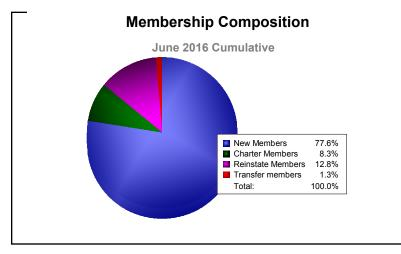
District 320 A

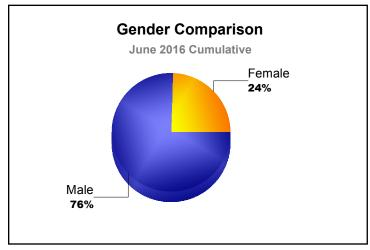
As of June 2016 Cumulative

Year	New Clubs	Dropped Clubs	Gain/ Loss Clubs	New Members	Charter Members	Reinstate Members	Transfer Members	Total Member Added	Total Members Dropped	Gain/ Loss Members
2011-2012	5	0	5	340	116	18	10	484	-222	262
2012-2013	5	0	5	337	121	16	8	482	-276	206
2013-2014	2	-2	0	266	52	34	6	358	-457	-99
2014-2015	7	0	7	303	178	28	4	513	-165	348
2015-2016	1	0	1	309	33	51	5	398	-379	19
Average	4	0	4	311	100	29	7	447	-300	147









MBR0065 Page 1 of 1 9/15/2016 10:45:31AM